## Submitting my work online

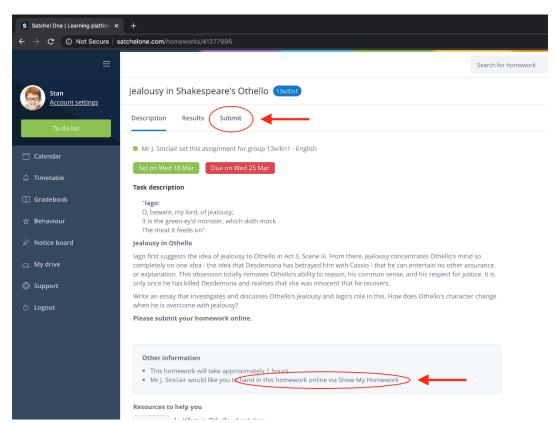
Distance learning: how to send your homework to your teacher remotely

You can watch the clip from the link below or follow the instructions outlined in this document. – You can find all this information and links on the school web site – under the homework tab.

https://help.teamsatchel.com/en/articles/2912000-submitting-my-work-online

Written by Raissa Muhoza Updated yesterday

As a student you are able to submit your assignments online instead of handing them in - as long as teachers an online submission. When they do so, you will see this on your homework:

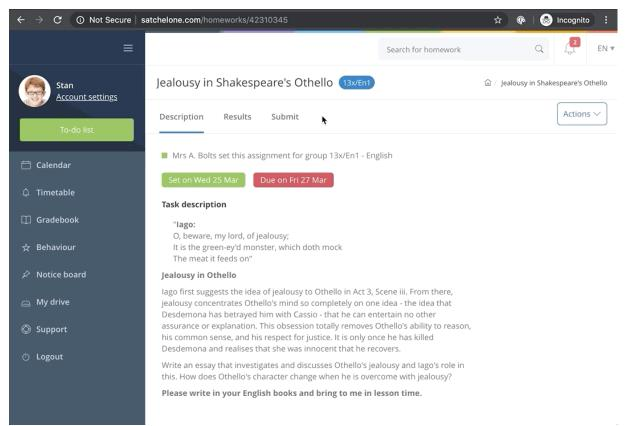


To submit your answers follow these steps:

- 1. Go to Submit
- 2. Type a message for your teacher or even your full answer.

- 3. Attach any files you need to, for example documents, pictures or presentations. You can choose files from your computer, Google Drive or Dropbox.
- 4. Click Submit assignment to teacher to send it to your teacher of your submission.

If you need to, you can submit more pieces. You can also save your progress as a draft at any time and come back to finish the task later.

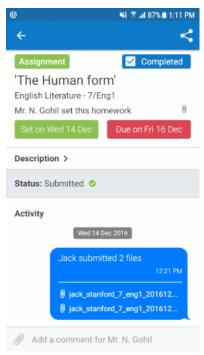


## Using the mobile app?

You can also upload documents and images straight from your mobile device with the Show My Homework App.

There is no "Submit" button here, but for online submissions you will see a paperclip next to your comment box.

- 1. Tap on the paperclip ∅ next to the comment box
- 2. Select the location for the file, e.g. your picture gallery, a file stored on your phone, Dropbox or Google drive
- 3. Choose the correct file
- 4. Tap Upload



That's it! Your homework will automatically be marked as submitted. Your message and file(s) will be send to your teacher who will be able to download your work and share back any feedback with you.